





New H4 Series Innovation coming from experience

Being produced with developed hydraulic system design, **HMK 140 LC** crawler excavator belonging to HİDROMEK's new H4 Series excavators offer an outstanding performance by working fast, productively and efficiently.

Providing the required power for the job with the advantage of having high performance in different working fields, **HMK 140 LC** offers durability, easy usage, operator comfort and safety together with an enjoyable working environment.



Performance..... Durability......8-11 Safety.......12-13 Technology......14-15 Comfort......16-17 HİDROMEK Smartlink - Ease of Service......18-19 Technical Features20-25 The information and images, and equipment presented in this brochure are either standard or optional depending on the configuration. HİDROMEK has the right to modify the specifications and the designs of the model indicated in this brochure without prior notice.







HMK 140 LC Strong!

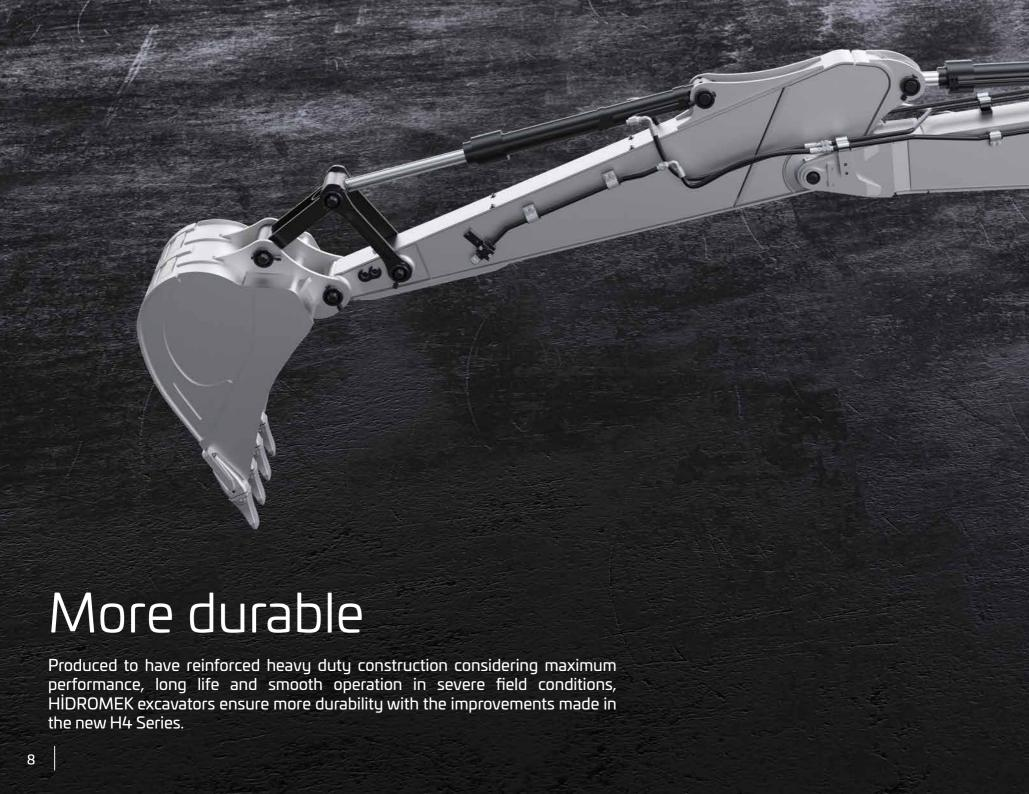
Being produced as heavy duty type, HMK 140 LC provides problem-free and constant work in all fields and conditions due to its balanced and durable structure, engine with high performance, power and technological equipment.


Dynamic!

With its cycle times, operating weight and dimensions, HMK 140 LC offers high productivity and efficiency in any field conditions in the city or in the field.

Innovative!

Having developed hydraulic system design of H4 Series, HMK 140 LC facilitates the job in the field offering easy operation, operator safety and comfort with its superior technology and equipment.







More durable anti-wearing plates (Hardox 450 HB)



Optimized bucket form



Reinforced arm supporting parts




Reinforced casting tip





Reinforced boom structure



Reinforced boom cylinder cast bearing



Reinforced lowerframe and undercarriage components

Reinforced heavy duty construction

With their reinforced heavy duty construction produced at HİDROMEK's modern production facilities and going through sensitive quality-control processes, H4 Series excavators have excellent durability.

Bronze-Graphite Bushings



Bronze-graphite bushings used in boomarm and boom-frame connection points increase the lubrication period, and greatly prevent the wear of the pins because of graphite, having a very high grease absorption and retention capability, embedded in the inner structure of the bushings.



Safeworkingenvironment

ROPS&FOPS cabin


Having the standards of ROPS (Roll Over Protective Structure) & FOPS (Falling Object Protective Structure), H4 Series excavators provide maximum safety and durability.

Wide vision capacity
Designed with giving special importance to occupational safety, H4 Series ensure excellent vision by minimizing the blind spot on the side and rear cameras. Along with the increase in the number of led headlights, the night vision is significantly improved on H4 Series excavators; in addition, there are also red handles and warning labels providing maximum safety for the operator.

Audio warning systems

H4 Series excavators enable safer working environment with their automatic starting horn, swing warning system and travel warning system.







Shaped with technology

Electronic system of H4 Series excavators designed to protect the engine and hydraulic components to provide fuel saving and superior performance.

Automatic stop system

In the new series, automatic stop system through configurable idling and stopping times provides fuel saving by stopping the engine after the machine is on idle. Automatic stop system in H4 Series helps to decrease the operational costs to minimum, and contributes to saving the environment.

Safe fuel transfer pump

"Safe fuel transfer pump" added to H4 Series stops the pump automatically when the tank is full and this feature gets activated also when the pump does not transfer fuel for 30 seconds, and ensures that the pump stops automatically.

Power boost technology

In H4 Series, power boost technology gets activated automatically in the conditions when the machine needs extra power, and ensures that the machine has the proper performance for the work.

8" Touch control panel

8 inch touch control panel is positioned ergonomically at a point that the operator can easily reach it. Touch control panel having high quality hardware and a large screen easily enables to control the machine features and access to machine information.

The features of touch control panel:

- It offers multi-language option
- Music system is integrated into 8 "touch control panel.
- It allows the operator to adjust the flow required for the attachment without leaving the cab and save this information for 20 different attachments.
- •Selection of double or single acting line can also be done over the user panel.
- During travel, rear and side view cameras with improved image quality and activated automatically can be controlled.
- •Information on the average and instant fuel consumption can be obtained
- Information on status such as atmospheric pressure, turbo boost pressure, fuel pressure and hydraulic pump pressure can be obtained.
- •User can acquire working hour information such as work, attachment and travel.
- Maintenance registries can be obtained, and the user is warned when the maintenance time approaches.
- Failure codes and registries can be obtained.
- · Audio warning systems can be controlled.

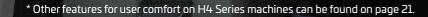


The aesthetic design of power

The seat ergonomic, heated, air suspended and having 35 degrees adjustable backrest angle is provided in H4 Series, and it enables the operator to work comfortably and without getting tired for long working hours.

H4 Series which has many features* such as proportional control pedals and joysticks, throttle control dial, operator touch screen, interior light, cup holder and heating-cooling box give more importance to user comfort.

HIDROMEK



Office comfort in construction equipment

Automatic air conditioning system

Air vents and air conditioning system which can automatically adjust itself according to the ambient heat located in the redesigned cabin provide the best cooling performance in its class by 30%.

Wide angle view

On the new series machines, the new two-piece windshield wiper system designed for creating more comfortable work environment provides a wide angle view which increases the work efficiency of the user.

Led headlights for night vision

Led headlights on new H4 Series machines improve the night vision, and enable the operator to work more safely and comfortably.

Dampers

By using 6 silicone dampers on H4 Series excavators, noise, shock and vibration are absorbed and prevented from being transmitted to the cabin under any working condition.



You have the control with HIDROMEK SmartLink

Telematic system HİDROMEK Smartlink allows the user to easily access to machine location and technical information via computer and mobile phone.

Follow the work time and location of your machine through HİDROMEK Smartlink!

Through GPS tracking system, it is possible to track the location and the work time intervals of the machine.

Analyze your fuel consumption through HİDROMEK Smartlink!

It is possible to analyze fuel consumption according to the working conditions of the machine and daily fuel parameters.

Check the works for which your machine has been used through HIDROMEK Smartlink!

Through working mode information, it is possible to see the daily and total working hours of the machine for excavation and leveling and with crusher or with other optional attachments besides the power mode information and the speed ranges.

Follow your machine's maintenance through HIDROMEK Smartlink!

Under the Alerts list, the machine's upcoming maintenance can be checked while the information of the nearest authorized service can be obtained, and it can be contacted.

Contact the nearest authorized service or regional service through HIDROMEK Smartlink!

With the application, it is possible to obtain the information on Regional and Authorized Services of HIDROMEK After Sales Services as well as the directions to them.

Have performance reports for the selected periods of time for your machines through HİDROMEK Smartlink!

For any selected periods of time, it is possible to have a report on daily fuel consumption, average fuel consumption, power and working modes, daily work time intervals and locations.





Easy maintenance and fast service for H4 Series through safe and easy access

H4 Series excavators, designed considering fast access to hydraulic and engine equipment, provide easy maintenance and service. Most of the maintenance can be easily carried out without getting on the machine, which shortens the service time and increases machine work time.

Automatic greasing system ensures that all parts of the machine can be lubricated from one single center.



ENGINE

Brand & Model		ISUZU 4JJIX	
Туре		Water cooled, 4 cycles, 4 cylinders, inline, diesel engine with direct injection, turbocharger and intercooler	
Gross		106,7 HP (78,5 kW) @2000 rpm / SAE J1995	
Power	Net	103,8 HP (76,4 kW) @2000 rpm / SAE J1349	
Maximum Torque Gross		375 Nm @1800 rpm	
Displacement		2999 сс	
Bore x Stroke		95,4 mm x 104,9 mm	
Fmission Class		FU: Stane V	

HYDRAULIC SYSTEM MAIN PUMP

	Δ					

Туре	2 axial piston pumps with variable displacement and swashplate
Max. Flow Rate	2 x 129 L/min
Pilot Pump	Gear type 20 L/min

WORKING PRESSURE

Attachment	350 kgf/cm²
Power Boost	372 kgf/cm²
Travel	350 kgf/cm ²
Swing	300 kgf/cm²
Pilot	40 kgf/cm ²

HYDRAULIC CYLINDERS

Boom	2 x ø105 x 75 x 1080 mm
Arm	1 x ø115 x 80 x 1225 mm
Bucket	lx ø95 x 70 x 910 mm

SWING SYSTEM

Swing motor	Fixed swashplate piston motor integrated with super shock absorber valve
Reduction	2 stage, planetary gear type
Swing Brake	Hydraulic disc type, pilot operated and automatically released
Swing Speed	11,1 rpm

LOWER FRAME

Construction	"X" type lower frame with pentagon shaped box type side frames
Shoe	Triple grouser - 500 mm
No. of Shoes	2 x 46 pieces
No. of Lower Rollers	2 x 7 pieces
No. of Upper Rollers	2 x 2 pieces
TrackTensioner	Hydraulic type with spring cushioning

ELECTRICAL SYSTEM

Voltage	24 V
voilage	L-T V
Battery	2 x 12 V / 100 Ah
Alternator	24 V / 50 A
Starter Motor	24 V / 4 kW

TRAVELAND BRAKES

Travel		Fully hydrostatic		
Travel Motor		Axial piston motor with 2 speed stages and swashplate		
Reduction		2 stage, planetary gear type		
Towns Council	High Speed	5,6 km/h		
Travel Speed	Low Speed	3,3 km/h		
Max. Traction		11.600 kgf		
Gradeability		35° (%70)		
Parking Brake		Hydraulic disc type, pilot operated and automatically released		
Ground Pressure (With 500 mm Shoe)		0,44 kgf/cm²		

FILLING CAPACITIES

Fuel Tank	280 L	Engine Cooling System	20 L
Hydraulic Tank	115 L	Engine Oil	16 L
Hydraulic System	210 L		

OPERATING WEIGHT (kg)

	Mono Boom	Two Pieces Boom
HMK 140 LC	14.900	15.200

EQUIPMENT HMK 140 LC

Engine	Standard	Optional
Water cooled diesel engine with turbocharger and intercooler	•	
Engine pre-heat function	•	
Automatic idling	•	
One touch auto-idle system	•	
Automatic stop function	•	
Two-stage air filter	•	
Air filter clogged indicator	•	
Low engine pressure warning system	•	
Overheat warning system	•	
Adjustable power modes	•	
High altitude working function	•	
Electronical engine control	•	

Hydraulic System		
Boom and arm regenaration valve	•	
Automatic power boost	•	
Smooth boom feature		0
Main hydraulic filter	•	
Backup ports (valve)	•	
Cylinder cushioning and contamination seals	•	
Single-acting hydraulic line, breaker		0
Double- acting hydraulic line, crusher		0
Additional line		0
Quick coupling line		0
Attachment settings through instrument panel		0

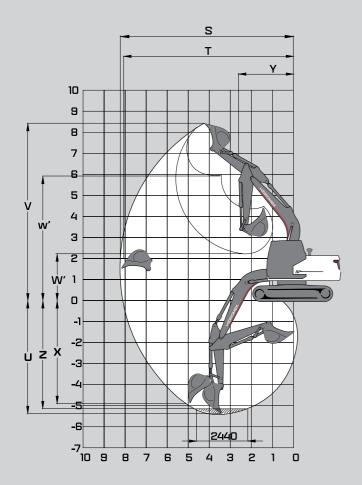
Pressurized and sound isolated cabin Air-conditioning Air-suspension seat Heated seat O Operator touch screen Opera control system Throttle control dial Automatic travel speed (low / high) 4 different working modes Sliding windscreen and removable lower windscreen Openable left door window Upper and lower windshield wiper Openable legals and control levers Proportional controlled pedals and joysticks O Electric horn Intrerior light Cup-holder Convenient storage Convenient storage Convenient storage Conpuder Confocition on Control levers Easy-cleaned floor 12V power socket Computer connection port O O O O O O O O O O O O O O O O O O			
Air-conditioning Air-suspension seat Heated seat Operator touch screen Opera control system Throttle control dial Automatic travel speed (low / high) 4 different working modes Sliding windscreen and removable lower windscreen Openable left door window Upper and lower windshield wiper Openable left door window Upper and pedals and control levers Proportional controlled pedals and joysticks Openable left door window Upper and lower windshield wiper Ooysticks and pedals Cravel pedals and control levers Convenient storage Co	OPERATOR'S CAB		
Air-suspension seat Heated seat O COperator touch screen Opera control system Throttle control dial Automatic travel speed (low / high) 4 different working modes Sliding windscreen and removable lower windscreen Openable left door window Upper and lower windshield wiper Ooysticks and pedals Travel pedals and control levers Proportional controlled pedals and joysticks O Electric horn Intrerior light Cup-holder Convenient storage Convenient storage Convenient storage Convenient storage (for equipment) Heating & Cooling box Easy-cleaned floor 12V power socket Computer connection port		•	
Heated seat 0 Operator touch screen Opera control system Throttle control dial Automatic travel speed (low / high) 4 different working modes Sliding windscreen and removable lower windscreen Openable left door window Upper and lower windshield wiper Openable left door window Upper and lower windshield wiper Openable left door window Upper and lower windshield wiper Openable left door window Upper and lower windshield wiper Openable left door window Upper and lower windshield wiper Openable left door window Upper and lower windshield wiper Openable left door window Upper and lower windshield wiper Openable left door window Upper and lower windshield wiper Openable left door window Upper and lower windshield wiper Openable left door windshield wiper Openable left door upper and removable lower windscreen Openable left door upper and removable lower windscreen Openable left door upper and removable lower windscreen Openable left door upper and removable lower windscreen Openable left door upper and removable lower windscreen Openable left door upper and removable lower windscreen Openable left door upper and removable lower windscreen Openable left door upper and removable lower windscreen Openable left door upper and removable lower windscreen Openable left door upper and removable lower windscreen Openable left door upper and removable lower windscreen Openable left door upper and removable lower windscreen Openable left door upper and removable lower windscreen Openable left door upper and removable lower upper and removable l	Air-conditioning	•	
Operator touch screen Opera control system Throttle control dial Automatic travel speed (low / high) 4 different working modes Sliding windscreen and removable lower windscreen Openable left door window Upper and lower windshield wiper Ooysticks and pedals Travel pedals and control levers Proportional controlled pedals and joysticks OElectric horn Intrerior light Cup-holder Convenient storage Convenient storage Convenient storage Convenient storage Easy-cleaned floor 12V power socket Computer connection port	Air-suspension seat	•	
Opera control system Throttle control dial Automatic travel speed (low / high) 4 different working modes Sliding windscreen and removable lower windscreen Openable left door window Upper and lower windshield wiper Ooysticks and pedals Travel pedals and control levers Proportional controlled pedals and joysticks O Electric horn Intrerior light Cup-holder Convenient storage Convenient storage Convenient storage Convenient storage Easy-cleaned floor 12V power socket Computer connection port	Heated seat		0
Throttle control dial Automatic travel speed (low / high) 4 different working modes Sliding windscreen and removable lower windscreen Openable left door window Upper and lower windshield wiper Joysticks and pedals Travel pedals and control levers Proportional controlled pedals and joysticks Intereior light Cup-holder Convenient storage Convenient storage Convenient storage (for equipment) Heating & Cooling box Easy-cleaned floor 12V power socket Computer connection port	Operator touch screen	•	
Automatic travel speed (low / high) 4 different working modes Sliding windscreen and removable lower windscreen Openable left door window Upper and lower windshield wiper Joysticks and pedals Travel pedals and control levers Proportional controlled pedals and joysticks O Electric horn Intererior light Cup-holder Convenient storage Convenient storage Convenient storage (for equipment) Heating & Cooling box Easy-cleaned floor 12V power socket Computer connection port	Opera control system	•	
4 different working modes Sliding windscreen and removable lower windscreen Openable left door window Upper and lower windshield wiper Ooysticks and pedals Travel pedals and control levers Proportional controlled pedals and joysticks O Electric horn Intrerior light Cup-holder Convenient storage Convenient storage Convenient storage Easy-cleaned floor 12V power socket Computer connection port	Throttle control dial	•	
Sliding windscreen and removable lower windscreen Openable left door window Upper and lower windshield wiper Ooysticks and pedals Travel pedals and control levers Proportional controlled pedals and joysticks O Electric horn Intrerior light Cup-holder Convenient storage Convenient storage Convenient storage (for equipment) Heating & Cooling box Easy-cleaned floor 12V power socket Computer connection port	Automatic travel speed (low / high)	•	
Openable left door window Upper and lower windshield wiper Ooysticks and pedals Travel pedals and control levers Proportional controlled pedals and joysticks O Electric horn Intrerior light Cup-holder Convenient storage Convenient storage Convenient storage Easy-cleaned floor 12V power socket Computer connection port	4 different working modes	•	
Upper and lower windshield wiper Doysticks and pedals Travel pedals and control levers Proportional controlled pedals and joysticks O Electric horn Intrerior light Cup-holder Convenient storage Convenient storage Convenient storage (for equipment) Heating & Cooling box Easy-cleaned floor 12V power socket Computer connection port	Sliding windscreen and removable lower windscreen	•	
Travel pedals and control levers Proportional controlled pedals and joysticks Clettric horn Intrerior light Cup-holder Convenient storage Convenient storage (for equipment) Heating & Cooling box Easy-cleaned floor 12V power socket Computer connection port	Openable left door window	•	
Travel pedals and control levers Proportional controlled pedals and joysticks Clectric horn Intrerior light Cup-holder Convenient storage Convenient storage (for equipment) Heating & Cooling box Easy-cleaned floor 12V power socket Computer connection port	Upper and lower windshield wiper	•	
Proportional controlled pedals and joysticks Electric horn Intrerior light Cup-holder Convenient storage Convenient storage (for equipment) Heating & Cooling box Easy-cleaned floor 12V power socket Computer connection port	Joysticks and pedals	•	
Electric horn Intrerior light Cup-holder Convenient storage Convenient storage (for equipment) Heating & Cooling box Easy-cleaned floor 12V power socket Computer connection port	Travel pedals and control levers	•	
Interior light Cup-holder Convenient storage Convenient storage (for equipment) Heating & Cooling box Easy-cleaned floor 12V power socket Computer connection port	Proportional controlled pedals and joysticks		0
Cup-holder Convenient storage Convenient storage (for equipment) Heating & Cooling box Easy-cleaned floor 12V power socket Computer connection port	Electric horn	•	
Convenient storage Convenient storage (for equipment) Heating & Cooling box Easy-cleaned floor 12V power socket Computer connection port	Intrerior light	•	
Convenient storage (for equipment) Heating & Cooling box Easy-cleaned floor 12V power socket Computer connection port	Cup-holder	•	
Heating & Cooling box Easy-cleaned floor 1.2V power socket Computer connection port	Convenient storage	•	
Easy-cleaned floor 12V power socket Computer connection port •	Convenient storage (for equipment)	•	
12V power socket Computer connection port •	Heating & Cooling box	•	
Computer connection port	Easy-cleaned floor	•	
	12V power socket	•	
Radin / mn3 / ush / Aux	Computer connection port	•	
	Radio / mp3 / usb / Aux	•	

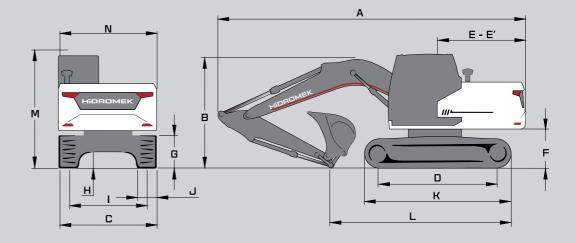
Lower Frame	Standard	Optional
Optional track shoes width 600/700		0
Rubber shoe		0
Lubricated and sealed track components	•	
Lifting bracket	•	

Safety	
ROPS (Roll Over Protective Structure)	
FOPS (Falling Object Protective Structure)	
Rear view camera •	
Side view camera	0
Right and left rear view mirrors	
Working lamps •	
LED working lamps	0
Rotating beacon	0
Swing and travel alarm	0
Emergency engine stop switch	
Pilot operated and automatically released swing brake	
Boom and arm cylinder safety valve	0
Overload warning system	0
Battery cut-off switch •	
Handrails by the steps and on the upper frame	
Perforated metal non-slip plates	
Safety locking device •	
Safety glass •	
Emergency hammer •	
Lockable fuel tank cover	
Upper and lower guards for windshield	0
Operator's cab ceiling guard	0

Miscellaneous		
Telematic system (HİDROMEK Smartlink)		0
GEO System		0
Fuel transfer pump with automatic stop	•	
Water sensor on fuel pre-filter	•	
Bio oil B7	•	
Alternator - Battery	•	
Battery Charge Indicator	•	
Automatic lubrication system		0
Working lamp guards		0
Hydraulic breaker return line filter		0
Double pump combination function		0
Choosing single or double acting attachment on the instrument panel		0
Choosing the control method for the optional attachment		0
Boom cylinder piping guard		0
Bucket cylinder rod guard		0
Warning horn	•	
Counterweights		0

• STANDARD O OPTIONAL





	DI	MENSIONS								
			ı	Mono Boom	1	Two Piec	es Boom			
	BOO	OM (m)		*4,60	*4,80					
	ARI	M (m)	*2,30	2,60	2,90	*2,30	2,60			
	A)	Overall Length	7.890	7.890	7.870	8.090	8.060			
	B)	Overall height (to top of boom)	2.830	2.950	3.030	2.800	2.920			
	C)	Overall Width			2.490					
	D)	Distance between tumblers			3.035					
(mm)	E)	Distance from center of swing to rear end			2.250					
」。	E´)	Tail swing radius			2.310					
RAI NS	F)	Counterweight Clearance			937					
GENERAL DIMENSIONS	G)	Track Height			834					
EN SI	H)	Ground Clearance	430							
N M	I)	Track Gauge			1.990					
	J)	Shoe Width			500					
	K)	Track Length	3.750							
	L)	Length on ground (transport)	4.650	4.500	4.260	5.070	4.950			
	M)	Overall height of cab			2.870					
	N)	Overall width of upperstructure			2.500					
	S)	Maximum Digging Reach	8.220	8.520	8.810	8.480	8.790			
	T)	Maximum Digging Reach on Ground Level	8.070	8.380	8.670	8.340	8.650			
ے ت	U)	Maximum Digging Depth	5.360	5.660	5.960	5.330	5.640			
WORKING RANGES (mm)	V)	Maximum Digging Height	8.430	8.680	8.860	9.210	9.490			
RK ES	W)	Maximum Dumping Height	5.920	6.150	6.330	6.640	6.900			
0 N	W′)	Minimum Dumping Height	2.220	1.920	1.610	2.700	2.420			
RA <	X)	Maximum Vertical Digging Depth	4.890	5.180	5.480	4.600	4.940			
	Y)	Minimum Swing Radius	2.620	2.670	2.690	2.590	2.700			
	Z)	Maximum Digging Depth (2440 mm level)	5.140	5.460	5.780	5.210	5.520			

^{*} Standard

FORCE	S							
			Mono Boom		Two Piec	es Boom		
	BOOM (m)		4,60		4,8	80		
	ARM (m)	*2,30	2,60	2,90	*2,30	2,60		
	Bucket Digging Force			8.200				
SAE	Bucket Digging Force (Power Boost)	8.700						
) SAE	Arm Crowd Force	6.600	6.100	5.600	6.600	6.100		
	Arm Crowd Force (Power Boost)	7.000	6.400	5.900	7.000	6.400		
	Bucket Digging Force			9.500				
ISO	Bucket Digging Force (Power Boost)			10.000				
130	Arm Crowd Force	6.900	6.300	5.800	6.900	6.300		
	Arm Crowd Force (Power Boost)	7.300	6.700	6.100	7.300	6.700		

- A- Material density less than 2.000 kg/m³
- B- Material density less than 1.800 kg/m³
- C- Material density less than 1.500 kg/m³
- D- Material density less than 1.200 kg/m³



La.									
	Width	1.000	mm C						
	Capacity (SAE)	0,6	m ³						
	Weight	525	s kg						
	Number of Teeth	4							
		4.6 BOM	*2PBOM						
	2,00 m	Α	А						
ARM	*2,30 m	В	А						
ARM	2,60 m	С	В						
	2,90 m	С	С						

OPTIONAL BUCI	OPTIONAL BUCKET SELECTION SCHEME										
General Purpose Bu	cket										
600 mm	810 mm	890 mm	1.145 mm	1.210 mm							

	600	mm	810 mm		890 mm		1.145	5 mm	1.210 mm			
	0,30 m³		0,4	5 m³	0,50	O m³	0,70 m³		0,70 m³		0,7	5 m³
	350) kg	450) kg	490) kg	560) kg	580 kg			
	3	3	3	3	L	+	5	5	5			
	4.6 BOM	2PBOM	4.6 BOM	2P BOM	4.6 BOM	2P BOM	4.6 BOM	2PBOM	4.6 BOM	2P BOM		
	Α	Α	А	Α	Α	Α	С	Α	С	В		
ſ	Α	А	А	А	А	А	СВ		D	С		
ſ	Α	А	А	А	А	А	D	С	D	С		
	А	А	А	А	В А		D	D	D	D		

* Standard



HEAVY DUTY











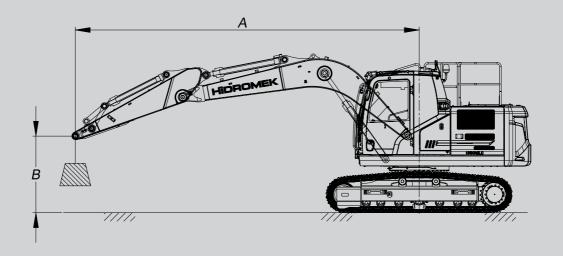
LIFTING	LIFTING CAPACITY (kg) HMK 140 LC													K 140 LC	
	Boom: 4,6 m Arm: 2,3 m		2,3 m	Without	t bucket	STD, 500 r	nm Crawler		CW : 2	300 kg		: Fron	t #	⊶ : Side	
A, m	, m 1,5		3,	,0	4,	.5	6,	,0	7	,5	9	,0	M	aximum Rea	ch
B, m	Ţ	(4)	Ţ	(¢	Ţ	#	Ţ	₩	Ţ	(#	Ţ	(4)	Ţ	(4)	R, m
6,0					*3950	*3950							*2900	*2900	5.22
4,5					*4200	4000	*3800	2500					*2700	2350	6.23
3,0			*7300	7000	*5150	3750	3800	2400					*2700	2000	6.76
1,5					5650	3450	3650	2300					*2850	1850	6.92
O (Ground)			*7050	5900	5450	3250	3550	2200					3000	1900	6.74
-1,5	*5900	*5900	*10650	5900	5400	3200	3550	2200					3400	2100	6.19
-3,0	*11150	*10750	*9050	6050	5450	3300							4500	2750	5.14

LIFTING	LIFTING CAPACITY (kg) HMK 140 LC													K 140 LC	
	Boom: 4,6 m Arm: 2,6 m		2,6 m	Withou	t bucket	STD, 500 r	nm Crawler		CW : 2	300 kg		: Fron	t #	: Side	
A, m	l, m 1,5		3,	,0	4,	,5	6,	.0	7	,5	9	,0	M	aximum Rea	ch
B, m	Ţ	#	Ţ	#	ı	#	Ţ	#	Į.	#	ī	#	Ţ	#	R, m
6,0													*2450	*2450	5.62
4,5					*3850	*3850	*3850	2500					*2250	2150	6.57
3,0			*6650	*6550	*4850	3800	3800	2450					*2250	1850	7.07
1,5			*8650	6250	5700	3500	3650	2300					*2350	1750	7.23
O (Ground)			*7200	5900	5450	3250	3550	2200					*2650	1750	7.05
-1,5	*5300	*5300	*10550	5850	5350	3200	3500	2150					3100	1950	6.53
-3,0	*9400	*9400	*9500	5950	5400	3250							4000	2450	5.55

LIFTING CAPACITY (kg) HMK 140 LC															
	Boom : 4,6 m		Arm: 2,9 m		Without bucket		STD, 500 mm Crawler		CW : 2300 kg				: Front #-		⊶ : Side
A, m	1,5		3,0		4,5		6,0		7,5		9,0		Maximum Reach		ch
B, m	Ţ	#	Ţ	#	Ţ	#	Ţ	#	Ţ	#	Ţ	#	Ţ	#	R, m
7,5													*2500	*2500	4.42
6,0													*2050	*2050	5.99
4,5							*3600	2550					*1900	*1900	6.88
3,0			*5850	*5850	*4500	3850	3800	2450					*1900	1700	7.36
1,5			*9200	6400	5750	3500	3650	2300	*2050	1600			*1950	1600	7.51
O (Ground)			*7650	5900	5450	3250	3550	2200					*2200	1650	7.34
-1,5	*5000	*5000	*10050	5800	5350	3150	3450	2100					*2600	1800	6.84
-3,0	*8400	*8400	*9900	5850	5350	3200							*3550	2200	5.92
-4,5			*7100	6150									*4600	3600	4.29

LIFTING CAPACITY (kg) HMK 140 LC															
	Boom: 4,8 m		Arm: 2,3 m		Without bucket		STD, 500 mm Crawler		CW: 2300 kg				: Front == : Side		
A, m	1,5		3,0		4,5		6,0		7,5		9,0		Maximum Reach		
B, m	Ţ	(4)	Ţ	16	Ĭ.	#	Ţ	#	Ţ	(4)	ī	(4)	Ţ	(**-	R, m
7,5													*3750	*3750	3.83
6,0					*5000	4100							*2950	2800	5.58
4,5					*5500	3950	3850	2500					*2700	2100	6.53
3,0					5950	3700	3750	2400					*2650	1800	7.04
1,5					5600	3400	3600	2250					2750	1700	7.19
O (Ground)					5400	3200	3500	2150					2800	1750	7.02
-1,5			*8600	5800	5350	3150	3500	2150					3150	1950	6.49
-3,0					*4450	3200									

LIFTING CAPACITY (kg) HMK 140 LC															
	Boom: 4,8 m		Arm: 2,6 m		Without bucket		STD, 500 mm Crawler		CW: 2300 kg				: Front # : Side		: Side
A, m	1,5		3,0		4,5		6,0		7,5		9,0		Maximum Reach		
B, m	Ţ	#	Ţ	#	ı	#	Ţ	#	Į.	#	j	#	Ţ	#	R, m
7,5													*3100	*3100	4.40
6,0					*4400	4150							*2500	*2500	5.97
4,5					*4800	4000	3900	2500					*2300	1950	6.87
3,0			*8850	7000	6000	3750	3800	2400					*2250	1700	7.35
1,5					5650	3400	3600	2250					*2300	1600	7.50
O (Ground)			*5150	*5150	5400	3200	3500	2150					*2550	1600	7.33
-1,5			*8500	5700	5300	3100	3450	2100					2900	1800	6.83
-3,0			*6650	5850	*4900	3150							*3000	2200	5.90



HIDROMEK

HEAD OFFICE

Address: Ahi Evran OSB Mahallesi,

Osmanlı Caddesi, No:1, 06935 Sincan-ANKARA/TURKEY

Phone : +90 312 267 12 60

Fax : +90 312 267 12 39

E-mail: export@hidromek.com.tr

AFTER SALES SERVICE

Address: İstanbul Yolu 17. Km,

Şehit Osman Avcı Mahallesi,

No: 479, Etimesgut-ANKARA/TURKEY

Phone :+90 312 280 87 40 **Fax** :+90 312 280 87 48

HIDROMEK

HIDROMEK MAQUINARIA DE CONSTRUCCION ESPAÑA S.L.

Address: Avenida Del Progres 7 08840 -

Viladecans Barcelona/ SPAIN

Phone :+34 93 638 84 65 **E-mail** :info@hidromek.es

HIDROMEK RUS

Address: 72, Zhivopisnaya str., Building A,

village Oktyabrskiy,

Krasnodar, 350032, RUSSIA

Phone : +7 861 290 3007 **E-mail** : info@hidromek.ru

HIDROMEK

Address: 5-10, Hashimoto 6-chome,

Midori-Ku, Sagamihara,

Kanagawa, 252-0143 JAPAN

Phone :+81 42 703 0261 Fax :+81 42 703 0262

HIDROMEK

HIDROMEK Construction Equipment (Thailand) Ltd.

Address: Amata City Chonburi Industrial Estate Phase 7,

No. 700/669 Moo 1, T.Phanthong,

A.Phanthong, Chonburi 20160, TAYLAND

Phone :+66 38 447 349 **Fax** :+66 38 447 355





www.hidromek.com











