HMK 110 CS HMK 130 CS

HIDBOMEK

//130cs

0.00





HİDROMEK Soil Compactors Effective and Efficient

HİDROMEK soil compactors overcome hard works easily with extreme compaction performance. HMK 110 CS and HMK 130 CS Soil Compactors having maximum usability and high functionality in various applications enable to work efficiently and with high performance in many areas such as public services and road construction works as well as construction sites of industrial, commercial and large residential areas.

OMEK

Performance	6-7
Durability	
Safety	
Technology	14-15
Comfort	16-17
Ease of Service	
Smartlink	
Technical Features	

The information and images, and equipment presented in this brochure are either standard or optional depending on the configuration. HIDROMEK has the right to modify the specifications and the designs of the model indicated in this brochure without prior notice.







Superior Compression! Superior Efficiency!

HİDROMEK soil compactors work efficiently and with high performance by providing high level of compaction. In working areas, they make the necessary compaction in accordance with the structure of the soil with minimum number of passes.

Having two working range as high eccentric moment and low eccentric moment, HİDROMEK soil compactors enable to compact different types of material with these features. While high eccentric moment provides effective operation on thick soil layer with high vibration energy, low eccentric moment offers superior surface sealing in the final compaction process allowing thin layers and fine works to be done easily.

HİDROMEK soil compactors having high compaction feature in their class also increase performance in all conditions with their superior climbing ability on slopes.

Heavy Duty Type Construction

HMK 110 CS and HMK 130 CS, produced with HİDROMEK's solid steel construction experience, offer superior durability owing to their heavy-duty drums and strong chassis. HİDROMEK soil compactors, designed and produced for long life and performance, provide maximum utility in different working areas with their high quality components.






Heavy duty drum



Wear resistant padfoot



Reinforced rear chassis





Lubrication and maintenance free, long life bearing

Superior durability

With their reinforced heavy duty construction produced at HIDROMEK's modern production facilities and going through sensitive quality-control processes, HİDROMEK soil compactors have excellent durability.

Soil compactors produced for long life and trouble-free usage offer maximum performance with their wear-resistant and thick sheet drum and long-lasting components.



Safe working environment

ROPS & FOPS cabin

• Having the standards of ROPS (Roll Over Protective Structure) & FOPS (Falling Object Protective Structure), HİDROMEK soil compactors provide maximum safety and durability.

Wide vision capacity

 Designed with giving special importance to occupational safety, HİDROMEK soil compactors ensure excellent vision with large windows, front and back work lamps, rear cameras and rear view mirror. In addition, there are also red handles and warning labels providing maximum safety for the operator.

Audio warning systems

- Automatic starting horn and travel warning system on HİDROMEK soil compactors make the working environment safer.
- Other safety precautions
- With seat warning sensor, if the operator leaves the seat while the machine is working, the machine stops automatically for the safety of the user and other living creatures around.
- When hydralic oil temperature increases, the engine gradually decreases its speed besides the visual and audible warnings on the machine.
- For safety reasons, automatic vibration is off when the machine is initially started.
- On slopes, in order to prevent a dangerous situation, first the machine gives a signal, and the vibration stops automatically if the machine goes higher than a certain slope.
- When the user switches the vibration range, the change is made smoothly to prevent any damage in the components.
- When the machine moves in reverse direction, the reverse alarm as well as the rear view camera are automatically activated, providing safe and comfortable working conditions.
- In case of a malfunction, basic driving functions keep working to take the machine to a safe area. (travelling, stop, etc.)







Shaped with technology

Automatic Vibration System Automatic Vibration System on HiDROMEK soil compactors activate the vibration

Automatic Vibration System on HİDROMEK soil compactors activate the vibration system when machine is travelling and deactivates it when the machine stops during an operaton. Therefore, both comfort and long life usage are provided.

Saving Mode

HIDROMEK soil compactors with two types of vibration have 4 different travel speed modes and 3 different engine rpms. When the machine only needs to travel, it's offered an intermediate speed of the engine, increasing the fuel saving.

Auto Idle

The auto idle function on HIDROMEK soil compactors automatically reduces the engine speed when the machine does not need to operate at high rpm, providing fuel saving.

OPERA, the guide of the field Equipped with Opera (HIDROMEK Operator Interface), soil compactors make the

Equipped with Opera (HIDROMEK Operator Interface), soil compactors make the operator comfortable and relaxed just like in an office environment. Functions that can be controlled by Opera:

- •Engine RPM control
- Access to control panel menu
- Functions of lights, windshield wipers and rear view camera
- Music system control



8" Touch control panel

8 inch touch control panel is positioned ergonomically at a place where the operator can easily reach it. Touch control panel having high quality hardware and a large screen easily enables to control the machine features and access to machine information.

8" Touch control panel features

- It offers multi-language option.
- Music system is integrated into 8 "touch control panel.
- During travel, rear view camera with improved image quality which is activated automatically can be controlled.
- Information on the average and instant fuel consumption can be obtained.
- Information on status such as atmospheric pressure and fuel pressure can be obtained.
- User can acquire working hour information such as ignition switch activation time, low-high vibration operating time and traveling modes.
- Maintenance registries can be obtained, and the user is warned when the maintenance time approaches.
- Warnings, diagnostic trouble codes and registries can be obtained.

Audio warning systems can be controlled.

Durable construction and powerful performance meet with superior comfort!

HİDROMEK soil compactor gives superior comfort to the operator with its rear view camera, 8" touch screen, heavy duty type air conditioner, adjustable suspension seat, tablet holder which can be easily moved to the right and left, equipment such as sun shade curtains, in-cab storage compartments and its ergonomic cabin in a calming color.

ABMOROR

Office comfort in construction equipment

Automatic air conditioning system & Ice box

Air vents and air conditioning system automatically adjusting itself according to the ambient temperature provide high cooling performance. The icebox allows the operator to keep the food and bevarages in a healthy way.

Work lights for night vision Work lights improving the night vision, signal and

Work lights improving the night vision, signal and stop lamps enable the operator to work more safely and comfortably.

Rear View Camera

HİDROMEK soil compactor offers the operator a safe and comfortable environment with its rear view camera.

Dampers

By using 4 dampers on HİDROMEK soil compactors, noise, shock and vibration are absorbed and prevented from being transmitted to the cabin under any working condition. The noise from the surrounding and the engine is kept at a minimum level below the standard values.

Easy maintenance and fast service through safe and easy access

HİDROMEK soil compactors designed as monobloc considering fast access to hydraulic and engine equipment provide easy and safe access to the maintenance and service points through its electric hood.

Daily maintenance can be done in a very short time, service times are shortened and the machine's uptime is increased for HMK 110 CS and HMK 130 CS since many activities such as filters and fluid levels can easily be controlled on the ground level.



You have the control with HIDROMEK Smartlink

Telematic system HİDROMEK Smartlink allows the user to easily access to machine location and technical information via computer and mobile phone.

Follow the work time and location of your machine through HİDROMEK Smartlink! Through GPS tracking system, it is possible to track the location and the work time intervals of the machine.

Analyze your fuel consumption through HIDROMEK Smartlink!

It is possible to analyze fuel consumption according to the working conditions of the machine and daily fuel parameters.

Check the works for which your machine has been used through HİDROMEK Smartlink!

Through working mode information, it is possible to see the daily and total working hours of the machine for excavation and leveling and with crusher or with other optional attachments besides the power mode information and the speed ranges.

Follow your machine's maintenance through HİDROMEK Smartlink!

Under the Alerts list, the machine's upcoming maintenance can be checked while the information of the nearest authorized service can be obtained, and it can be contacted.

Contact the nearest authorized service or regional service through HİDROMEK Smartlink! With the application, it is possible to obtain the information on Regional and Authorized Services of

HIDROMEK After Sales Services as well as the directions to them.

Have performance reports for the selected periods of time for your machines through HIDROMEK Smartlink!

For any selected periods of time, it is possible to have a report on daily fuel consumption, average fuel consumption, power and working modes, daily work time intervals and locations.



HMK 110 CS

ENGINE				
Make Model	DEUTZ			
Туре	TCD 2012 L04 2V Diesel Engine			
Maximum Power	138 HP (103 kW) @2400 rpm			
Maximum Torque	520 Nm @1600 rpm			
Displacement	4.038 cm³			
Bore & Stroke	101 mm x 126 mm			
Number of Cylinders	4 in line			
Emission Class	Stage III-A / Tier 3 (EU/EPA)			
High power and torque output, water cooled, turbocharged diesel engine.				

DRIVING SPEED		
Maximum slope with vibration / without vibration	% 52 ,	/ % 55
1 <u>st</u> gear	5	km/h
2 nd gear	6	km/h
3 rd gear	7	km/h
4 th gear	12	km/h

ELECTRICAL SYSTEM					
Voltage	24 V				
Battery	2 x 12 V 105 Ah				
Alternator	28V/80 A				
Starting Motor	24V/4 kW				

ST	П	EF	Л	Ν	G	S)	Y	ST	П	N	
		_	_								

Oscillation angle ± 12° Articulation angle ± 35°

TIRES			
23.1-26 12 PR			

CA	Pac	ITY

Fuel tank 350 L

Hydraulic tank 105 L

VIBRATION

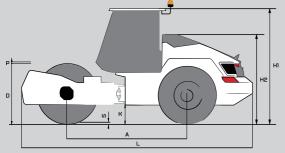
Vibration frequency, for high amplitude/for low amplitude	27,5/30 Hz
Amplitude, high/low	1,9 / 0,9 mm
Centrifugal force, for high amplitude/ for low amplitude	206 / 114 kN

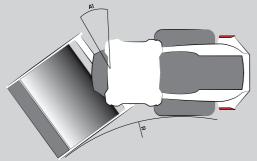
V	-	C				

Operating weight, CECE, ROPS Cabin	11.150 kg
Drum (front axle load)	6.300 kg
Wheels (rear axle load)	4.850 kg
Static Linear Load	29.6 kg/cm

HMK 110 CS

DIM	ENSIONS	
А	Wheelbase	3.065 mm
L	Length (standard equipment), Maximun	5.850 mm
Hl	Height (with ROPS cabin), Maximun	2.970 mm
H2	Height without cabin (expedition)	2.280 mm
D	Diameter, drum	1.500 mm
S	Shell thickness, drum	25 mm
W	Width, drum	2.130 mm
Р	Height, pads (option)	100 mm
К	Ground clearance, tractor frame	470 mm
В	Width (standard equipped), Maximun	2.280 mm
Al	Turning angle	± 35°
01	Lateral overhang, right	70 mm
02	Lateral overhang, left	80 mm
R	Turning radius, inside	3.715 mm







TECHN	IICAL FE	EATURES

Equipment	Standard	Optional
Smooth drum	•	
Double front and rear steel scraper	•	
HVAC	•	
FOPS level-2 and ROPS cabin	•	
Automatic vibration	•	
Tactile 8" color display (with cabin)	•	
Audio center with mp3/Usb/aux	•	
Speed indication in display	•	
Service interval check in Display	•	
Tablet PC and phone holder	•	
Glass holder	•	
LED interior light	•	
Sun-visors	•	
12 V auxiliary socket	•	
Swivel and sliding seat	•	
Seat warning sensor	•	
Seat with safety belt	•	
Storage pockets	•	
Working lights (halogen)	•	
Rotary beacon (halogen)	•	
Tilt and Adjustable steering column	•	
Storage boxes for operator	•	
Pool type mat	•	
Monoblock Engine hood with electric actuator	•	
4 travelling	•	
Limited-slip axle	•	
2 vibration ranges	•	
Reverse alarm & 2 warning horns	•	
Easy accessable Hyd. test ports	•	
Tools kit	•	
One key system	•	
Plastic Scrapers		0
Rear camera		0
İnclinometer		0
Compactimeter		0
Smartlink		0
Circulation lighting (Rear)		0
Padfoot		0

• STANDARD 0 OPTIONAL

HMK 130 CS

ENGINE		
Make Model	DEUTZ	
Туре	TCD 2012 L04 2V Diesel Engine	
Maximum Power	138 HP (103 kW) @2400 rpm	
Maximum Torque	520 Nm @1600 rpm	
Displacement	4.038 cm³	
Bore & Stroke	101 mm x 126 mm	
Number of Cylinders	4 in line	
Emission Class	Stage III-A / Tier 3 (EU/EPA)	
High power and torque output, water cooled, turbocharged diesel engine.		

DRIVING SPEED		
Maximum slope with vibration / without vibration	% 46 /	/ % 49
1 <u>st</u> gear	5	km/h
2 nd gear	6	km/h
3 rd gear	7	km/h
4 th gear	12	km/h

ELECTRICAL	ELECTRICAL SYSTEM		
Voltage	24 V		
Battery	2 x 12 V 105 Ah		
Alternator	28V/80 A		
Starting Motor	24V/4 kW		

STE	ER	Ν	G S`	YST	ΕM

± 12°

Oscillation angle Articulation angle ± 35°

TI	RI	ES		

23.1-26 12 PR

|--|

Fuel tank 350 L

Hydraulic tank 105 L

VIBRATION
Vibration frequency,
for high amplitude/for low amplitude

Amplitude, high/low

2,01/0,81 mm

27,5/30 Hz

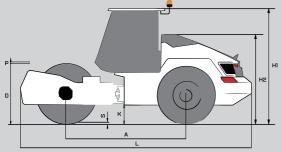
Centrifugal force, for high amplitude/ for low amplitude 252/120 kN

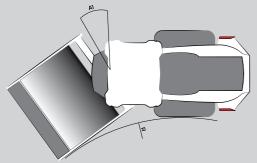
WEIGHT

Operating weight, CECE, ROPS Cabin	13.250 kg
Drum (front axle load)	8.150 kg
Wheels (rear axle load)	5.100 kg
Static Linear Load	38.3 kg/cm

HMK 130 CS

DIM	ENSIONS	
А	Wheelbase	3.065 mm
L	Length (standard equipment), Maximun	5.855 mm
Hl	Height (with ROPS cabin), Maximun	2.970 mm
H2	Height without cabin (expedition)	2.280 mm
D	Diameter, drum	1.500 mm
S	Shell thickness, drum	30 mm
W	Width, drum	2.130 mm
Р	Height, pads (option)	100 mm
К	Ground clearance, tractor frame	470 mm
В	Width (standard equipped), Maximun	2.280 mm
Al	Turning angle	± 35°
01	Lateral overhang, right	70 mm
02	Lateral overhang, left	80 mm
R	Turning radius, inside	3.715 mm







TECHNICAL FEATURES

Equipment	Standard	Optional
Smooth drum	•	
Double front and rear steel scraper	•	
HVAC	•	
FOPS level-2 and ROPS cabin	•	
Automatic vibration	•	
Tactile 8" color display (with cabin)	•	
Audio center with mp3/Usb/aux	•	
Speed indication in display	•	
Service interval check in Display	•	
Tablet PC and phone holder	•	
Glass holder	•	
LED interior light	•	
Sun-visors	•	
12 V auxiliary socket	•	
Swivel and sliding seat	•	
Seat warning sensor	•	
Seat with safety belt	•	
Storage pockets	•	
Working lights (halogen)	•	
Rotary beacon (halogen)	•	
Tilt and Adjustable steering column	•	
Storage boxes for operator	•	
Pool type mat	•	
Monoblock Engine hood with electric actuator	•	
4 travelling	•	
Limited-slip axle	•	
2 vibration ranges	•	
Reverse alarm & 2 warning horns	•	
Easy accessable Hyd. test ports	•	
Tools kit	•	
One key system	•	
Plastic Scrapers		0
Rear camera		0
İnclinometer		0
Compactimeter		0
Smartlink		0
Circulation lighting (Rear)		0

• STANDARD 0 OPTIONAL

HIDROMEK

HEAD OFFICE

Address : Ahi Evran OSB Mahallesi, Osmanlı Caddesi, No:1, 06935 Sincan-ANKARA/TURKEY Phone :+90 312 267 12 60 Fax :+90 312 267 12 39 E-mail: export@hidromek.com.tr

AFTER SALES SERVICE

Address : İstanbul Yolu 17. Km, Şehit Osman Avcı Mahallesi, No: 479, Etimesgut-ANKARA/TURKEY Phone : +90 312 280 87 40 Fax : +90 312 280 87 48



HIDROMEK MAQUINARIA DE CONSTRUCCION ESPAÑA S.L.

Address : Avenida Del Progres 7 08840 – Viladecans Barcelona/ SPAIN Phone :+34 93 638 84 65 E-mail : info@hidromek.es

Address : 72, Zhivopisnaya str., Building A, village Oktyabrskiy, Krasnodar, 350032, RUSSIA Phone :+7 861 290 3007 E-mail :info@hidromek.ru

HIDROMEK JAPAN

 Address : 5-10, Hashimoto 6-chome, Midori-Ku, Sagamihara, Kanagawa, 252-0143 JAPAN

 Phone
 : +81 42 703 0261

 Fax
 : +81 42 703 0262

HİDROMEK Construction Equipment (Thailand) Ltd.

Address : Amata City Chonburi Industrial Estate Phase 7, No. 700/669 Moo 1, T.Phanthong, A.Phanthong, Chonburi 20160, TAYLAND Phone :+66 38 447 349 Fax :+66 38 447 355



HIDROMEK® Together Stronger

www.hidromek.com

ENG - JANUARY 2023 / 100123 - 3A